

Honorable Bill Cervenik, Mayor
Ex-Officio Director of Public Safety
City of Euclid, Ohio

President and Members of Council
City of Euclid, Ohio

It is my pleasure to forward herewith
the monthly report of the Police Department for
March 2015

Respectfully submitted,

Thomas M. Brickman

Thomas Brickman
Chief of Police

CHAGRIN VALLEY DISPATCH

Euclid Police Department

CALLS RECEIVED SUMMARY

by Shift / Month / Year

Query Dates: 3/1/2015 **and** 3/31/2015

Calls Received by Month and Shift

For 2015

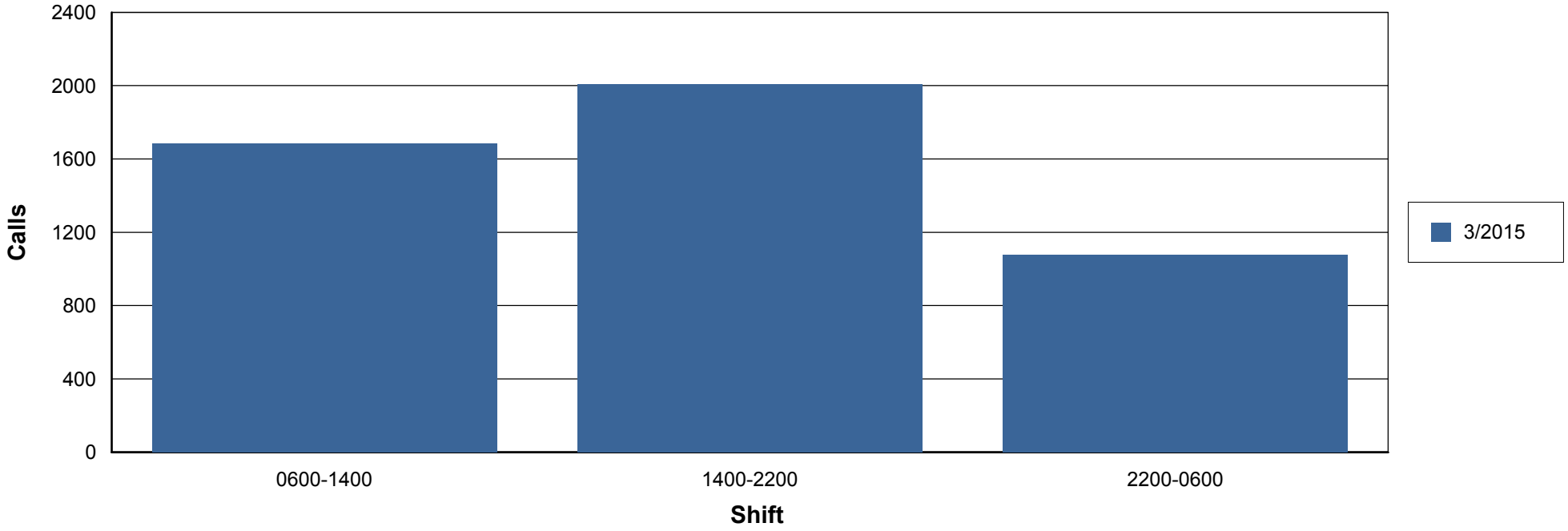

Calls Received by Month and Shift

	Total		0600-1400		1400-2200		2200-0600	
Total	4,770	100%	1,684	35%	2,008	42%	1,078	23%
3/2015	4,770	100%	1,684	35%	2,008	42%	1,078	23%

Calls Received by Day of the Week and Shift

For 2015

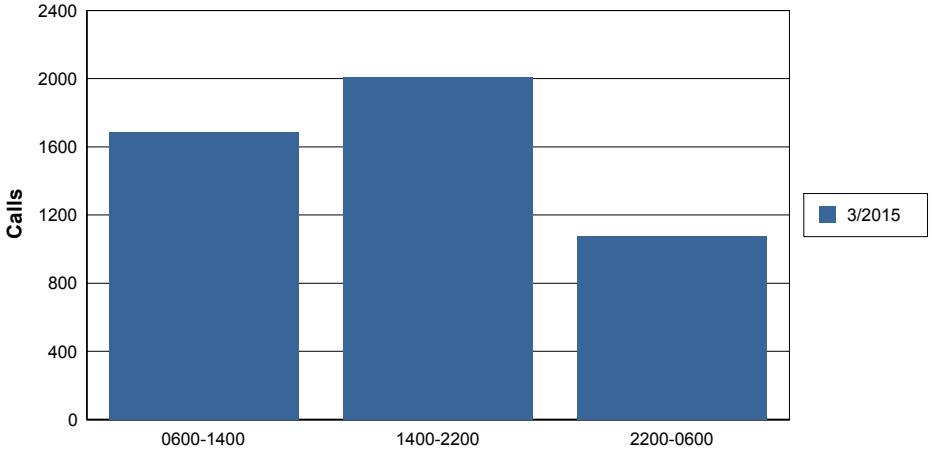

Calls Received by Day of the Week and Shift

	Total		0600-1400		1400-2200		2200-0600	
3/2015	4,770	100%	1,684	100%	2,008	100%	1,078	100%

Calls Received by Day of Week and Month

For 2015

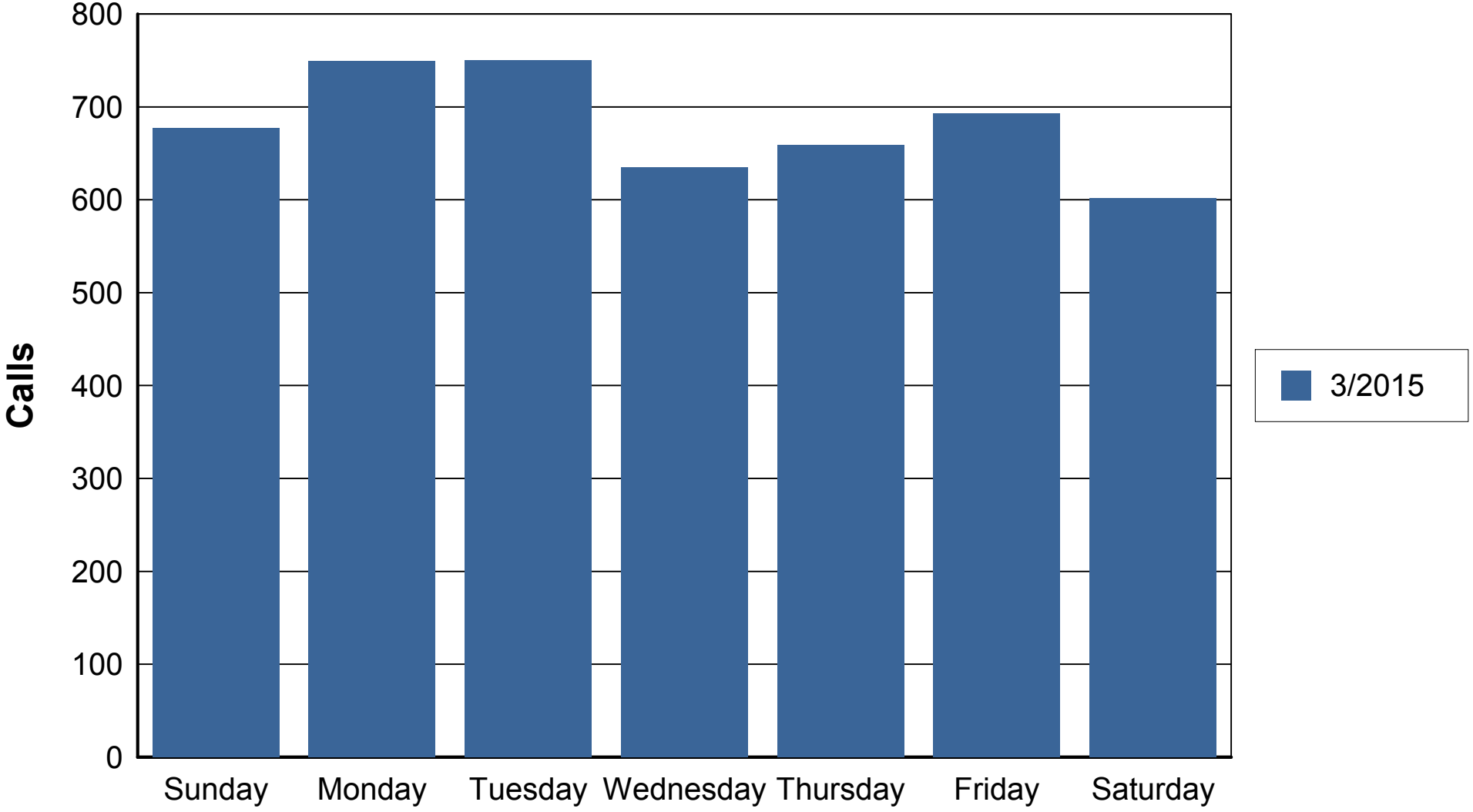

Calls Received by Month, Shift, and Day of Week

		Total		Sunday		Monday		Tuesday		Wednesday		Thursday		Friday		Saturday	
Total		4,764	100%	677	14%	749	16%	750	16%	635	13%	659	14%	693	15%	602	13%
3/2015	**Total**	4,764	100%	677	14%	749	16%	750	16%	635	13%	659	14%	693	15%	602	13%
	0600-1400	1,682	100%	203	12%	295	18%	270	16%	219	13%	235	14%	268	16%	193	11%
	1400-2200	2,005	100%	308	15%	325	16%	324	16%	271	14%	271	14%	278	14%	228	11%
	2200-0600	1,077	100%	166	15%	129	12%	156	14%	145	13%	153	14%	147	14%	181	17%

Calls Received by Day of Week

For 2015

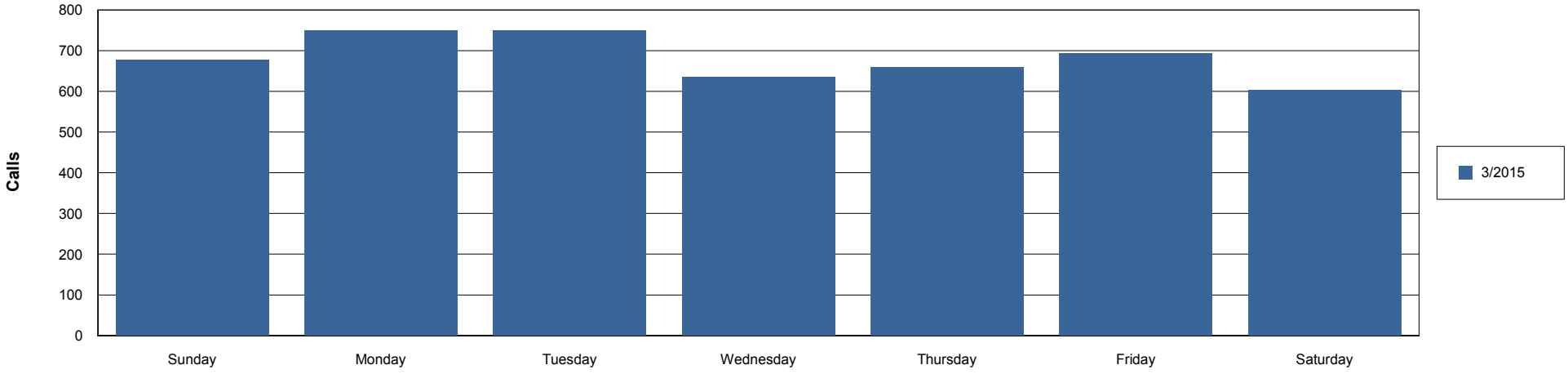

Calls Received by Year, Hour, and Day of Week

		Total		Sunday		Monday		Tuesday		Wednesday		Thursday		Friday		Saturday	
3/2015	**Total**	4,765	100%	677	14%	750	16%	750	16%	635	13%	659	14%	693	15%	602	13%
	0000	140	100%	29	21%	18	13%	18	13%	14	10%	15	11%	13	9%	33	24%
	0100	147	100%	24	16%	12	8%	19	13%	24	16%	29	20%	11	7%	28	19%
	0200	133	100%	17	13%	15	11%	21	16%	19	14%	20	15%	22	17%	19	14%
	0300	109	100%	22	20%	11	10%	16	15%	10	9%	8	7%	16	15%	26	24%
	0400	117	100%	14	12%	12	10%	22	19%	16	14%	13	11%	18	15%	22	19%
	0500	87	100%	15	17%	12	14%	7	8%	11	13%	19	22%	13	15%	10	11%
	0600	56	100%	5	9%	9	16%	15	27%	4	7%	9	16%	7	13%	7	13%
	0700	144	100%	14	10%	28	19%	31	22%	13	9%	25	17%	22	15%	11	8%
	0800	200	100%	18	9%	32	16%	31	16%	28	14%	31	16%	36	18%	24	12%
	0900	227	100%	27	12%	41	18%	30	13%	29	13%	30	13%	40	18%	30	13%
	1000	278	100%	33	12%	47	17%	44	16%	35	13%	40	14%	54	19%	26	9%
	1100	256	100%	35	14%	43	17%	42	16%	31	12%	34	13%	37	14%	34	13%
	1200	237	100%	28	12%	41	17%	34	14%	35	15%	36	15%	35	15%	28	12%
	1300	284	100%	43	15%	54	19%	43	15%	44	15%	30	11%	37	13%	33	12%
	1400	249	100%	29	12%	45	18%	41	16%	39	16%	36	14%	36	14%	23	9%
	1500	272	100%	37	14%	40	15%	54	20%	39	14%	32	12%	40	15%	30	11%
	1600	261	100%	41	16%	52	20%	38	15%	34	13%	36	14%	38	15%	22	8%
	1700	255	100%	40	16%	43	17%	40	16%	27	11%	34	13%	36	14%	35	14%
	1800	246	100%	45	18%	42	17%	40	16%	30	12%	33	13%	32	13%	24	10%
	1900	253	100%	32	13%	38	15%	43	17%	38	15%	35	14%	36	14%	31	12%
	2000	229	100%	45	20%	28	12%	33	14%	34	15%	30	13%	25	11%	34	15%
	2100	240	100%	39	16%	37	15%	35	15%	30	13%	35	15%	35	15%	29	12%

		Total		Sunday		Monday		Tuesday		Wednesday		Thursday		Friday		Saturday	
3/2015	**2200**	184	100%	27	15%	30	16%	27	15%	23	13%	23	13%	32	17%	22	12%
	2300	161	100%	18	11%	20	12%	26	16%	28	17%	26	16%	22	14%	21	13%

Calls Received by Hour

For 2015

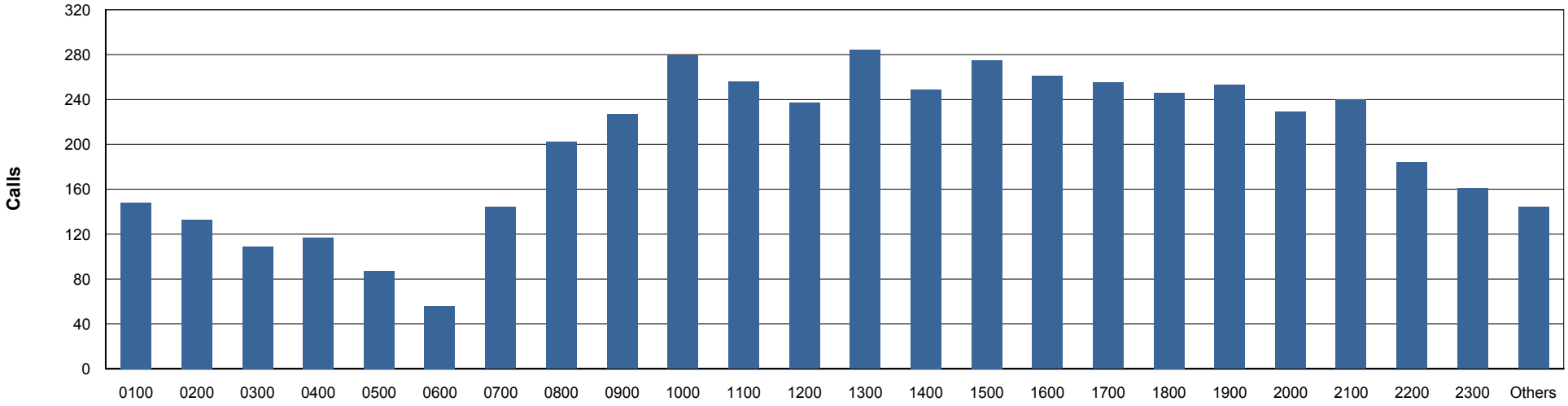

Calls Received by Month, Hour, and Day of Week

		Total		Sunday		Monday		Tuesday		Wednesday		Thursday		Friday		Saturday	
Total		4,765	100%	677	14%	750	16%	750	16%	635	13%	659	14%	693	15%	602	13%
3/2015	**Total**	4,765	100%	677	14%	750	16%	750	16%	635	13%	659	14%	693	15%	602	13%
	0000	140	100%	29	21%	18	13%	18	13%	14	10%	15	11%	13	9%	33	24%
	0100	147	100%	24	16%	12	8%	19	13%	24	16%	29	20%	11	7%	28	19%
	0200	133	100%	17	13%	15	11%	21	16%	19	14%	20	15%	22	17%	19	14%
	0300	109	100%	22	20%	11	10%	16	15%	10	9%	8	7%	16	15%	26	24%
	0400	117	100%	14	12%	12	10%	22	19%	16	14%	13	11%	18	15%	22	19%
	0500	87	100%	15	17%	12	14%	7	8%	11	13%	19	22%	13	15%	10	11%
	0600	56	100%	5	9%	9	16%	15	27%	4	7%	9	16%	7	13%	7	13%
	0700	144	100%	14	10%	28	19%	31	22%	13	9%	25	17%	22	15%	11	8%
	0800	200	100%	18	9%	32	16%	31	16%	28	14%	31	16%	36	18%	24	12%
	0900	227	100%	27	12%	41	18%	30	13%	29	13%	30	13%	40	18%	30	13%
	1000	278	100%	33	12%	47	17%	44	16%	35	13%	40	14%	54	19%	26	9%
	1100	256	100%	35	14%	43	17%	42	16%	31	12%	34	13%	37	14%	34	13%
	1200	237	100%	28	12%	41	17%	34	14%	35	15%	36	15%	35	15%	28	12%
	1300	284	100%	43	15%	54	19%	43	15%	44	15%	30	11%	37	13%	33	12%
	1400	249	100%	29	12%	45	18%	41	16%	39	16%	36	14%	36	14%	23	9%
	1500	272	100%	37	14%	40	15%	54	20%	39	14%	32	12%	40	15%	30	11%
	1600	261	100%	41	16%	52	20%	38	15%	34	13%	36	14%	38	15%	22	8%
	1700	255	100%	40	16%	43	17%	40	16%	27	11%	34	13%	36	14%	35	14%
	1800	246	100%	45	18%	42	17%	40	16%	30	12%	33	13%	32	13%	24	10%
	1900	253	100%	32	13%	38	15%	43	17%	38	15%	35	14%	36	14%	31	12%

		Total		Sunday		Monday		Tuesday		Wednesday		Thursday		Friday		Saturday	
3/2015	**2000**	229	100%	45	20%	28	12%	33	14%	34	15%	30	13%	25	11%	34	15%
	2100	240	100%	39	16%	37	15%	35	15%	30	13%	35	15%	35	15%	29	12%
	2200	184	100%	27	15%	30	16%	27	15%	23	13%	23	13%	32	17%	22	12%
	2300	161	100%	18	11%	20	12%	26	16%	28	17%	26	16%	22	14%	21	13%

Calls Received by Call Type by Day of Week

*NOTE: These represent the calls as initially entered with the information first received by the person calling.

	Total		Sun		Mon		Tue		Wed		Thu		Fri		Sat	
Total	4,769	100%	677	100%	750	100%	750	100%	635	100%	660	100%	694	100%	604	100%
	914	19%	118	17%	136	18%	144	19%	140	22%	138	21%	136	20%	102	17%
911 HANG UP	22	0%	4	1%	5	1%	0	0%	5	1%	3	0%	2	0%	3	0%
911 MALFUNCTION	1	0%	0	0%	0	0%	0	0%	0	0%	1	0%	0	0%	0	0%
911 MISUSE	1	0%	1	0%	0	0%	0	0%	0	0%	0	0%	0	0%	0	0%
AGG BURGLARY	2	0%	1	0%	0	0%	0	0%	0	0%	0	0%	0	0%	1	0%
AGG MENACING	4	0%	1	0%	3	0%	0	0%	0	0%	0	0%	0	0%	0	0%
AGG ROBBERY	2	0%	0	0%	0	0%	1	0%	0	0%	0	0%	1	0%	0	0%
ALARM	65	1%	12	2%	7	1%	10	1%	7	1%	13	2%	4	1%	12	2%
ALARM - AUTO	1	0%	0	0%	0	0%	0	0%	1	0%	0	0%	0	0%	0	0%
ALARM - COMMERCIAL	70	1%	10	1%	13	2%	10	1%	10	2%	8	1%	7	1%	12	2%
ALARM - PANIC	18	0%	2	0%	4	1%	1	0%	2	0%	1	0%	7	1%	1	0%
ALARM - RESIDENTIAL	103	2%	13	2%	20	3%	15	2%	10	2%	19	3%	18	3%	8	1%
ALARM CANCELLED	1	0%	0	0%	0	0%	0	0%	0	0%	1	0%	0	0%	0	0%
ALARM- HOLD UP	4	0%	1	0%	0	0%	0	0%	1	0%	1	0%	0	0%	1	0%
ALARMS - TEST	1	0%	0	0%	0	0%	0	0%	0	0%	1	0%	0	0%	0	0%
ANIMAL AT LARGE	34	1%	6	1%	9	1%	4	1%	5	1%	5	1%	1	0%	4	1%
ANIMAL BITES	3	0%	0	0%	1	0%	0	0%	1	0%	0	0%	0	0%	1	0%
ANIMAL COMPLAINT	11	0%	2	0%	1	0%	2	0%	3	0%	2	0%	1	0%	0	0%
ARREST ON WARRANT	14	0%	3	0%	2	0%	1	0%	0	0%	2	0%	6	1%	0	0%
ASSAULT	32	1%	4	1%	5	1%	4	1%	5	1%	2	0%	8	1%	4	1%

	Total		Sun		Mon		Tue		Wed		Thu		Fri		Sat	
ASSAULT JUVENILE	1	0%	0	0%	0	0%	0	0%	0	0%	1	0%	0	0%	0	0%
ASSIST FIRE	9	0%	0	0%	3	0%	1	0%	2	0%	2	0%	1	0%	0	0%
ASSIST OUTSIDE AGENCY	25	1%	4	1%	0	0%	7	1%	6	1%	1	0%	4	1%	3	0%
ASSIST RESCUE SQUAD	9	0%	3	0%	0	0%	2	0%	1	0%	1	0%	1	0%	1	0%
ASSIST W/BELONGINGS	34	1%	8	1%	6	1%	4	1%	3	0%	4	1%	4	1%	5	1%
ASSISTANCE GENERAL	10	0%	1	0%	3	0%	0	0%	1	0%	3	0%	1	0%	1	0%
ATTEMPT AUTO THEFT	1	0%	0	0%	0	0%	0	0%	1	0%	0	0%	0	0%	0	0%
ATTEMPT BREAKING & ENT	2	0%	0	0%	1	0%	0	0%	0	0%	1	0%	0	0%	0	0%
ATTEMPT BURGLARY	4	0%	0	0%	1	0%	0	0%	0	0%	2	0%	0	0%	1	0%
ATTEMPT MURDER	1	0%	1	0%	0	0%	0	0%	0	0%	0	0%	0	0%	0	0%
B&E FORCED ENTRY NON-	2	0%	1	0%	1	0%	0	0%	0	0%	0	0%	0	0%	0	0%
BAD CHECK	4	0%	0	0%	0	0%	0	0%	0	0%	0	0%	4	1%	0	0%
BARKING DOG	17	0%	4	1%	2	0%	2	0%	2	0%	3	0%	2	0%	2	0%
BOY/GIRL TROUBLE	37	1%	3	0%	4	1%	8	1%	3	0%	12	2%	1	0%	6	1%
BRANDISH/POSSES REPLIC	1	0%	0	0%	0	0%	0	0%	0	0%	1	0%	0	0%	0	0%
BUILDING CHECK	23	0%	3	0%	7	1%	2	0%	2	0%	5	1%	2	0%	2	0%
BURGLARY	32	1%	3	0%	6	1%	6	1%	2	0%	7	1%	4	1%	4	1%
CANCELLED	16	0%	6	1%	2	0%	2	0%	1	0%	0	0%	5	1%	0	0%
CHILD ENDANGERMENT	1	0%	0	0%	0	0%	0	0%	0	0%	0	0%	0	0%	1	0%
CHILD ENTICEMENT	1	0%	0	0%	0	0%	1	0%	0	0%	0	0%	0	0%	0	0%
CIVIL MATTER	8	0%	2	0%	2	0%	1	0%	3	0%	0	0%	0	0%	0	0%
COUNTERFEIT MONEY	4	0%	1	0%	0	0%	1	0%	1	0%	0	0%	0	0%	1	0%
COURT	9	0%	0	0%	0	0%	3	0%	0	0%	2	0%	4	1%	0	0%
CRIMINAL DAMAGE	15	0%	3	0%	1	0%	3	0%	2	0%	1	0%	1	0%	4	1%

	Total		Sun		Mon		Tue		Wed		Thu		Fri		Sat	
CRIMINAL MISCHIEF	6	0%	0	0%	2	0%	1	0%	1	0%	1	0%	0	0%	1	0%
CUSTODY DISPUTE	15	0%	3	0%	2	0%	2	0%	2	0%	2	0%	2	0%	2	0%
CUSTOMER DISPUTE	11	0%	1	0%	1	0%	3	0%	0	0%	1	0%	3	0%	2	0%
DAMAGE TO AUTO	10	0%	0	0%	0	0%	2	0%	1	0%	2	0%	1	0%	4	1%
DAMAGE TO PROPERTY	9	0%	0	0%	1	0%	3	0%	1	0%	2	0%	2	0%	0	0%
DAV	80	2%	13	2%	15	2%	11	1%	14	2%	11	2%	10	1%	6	1%
DAV PUSH	5	0%	0	0%	1	0%	1	0%	0	0%	1	0%	2	0%	0	0%
DEPARTMENT INFORMATIO	1	0%	0	0%	1	0%	0	0%	0	0%	0	0%	0	0%	0	0%
DETAIL	61	1%	4	1%	7	1%	13	2%	9	1%	11	2%	13	2%	4	1%
DISORDERLY CONDUCT	10	0%	4	1%	0	0%	2	0%	2	0%	1	0%	1	0%	0	0%
DISTURBANCE	119	2%	22	3%	17	2%	11	1%	16	3%	21	3%	16	2%	16	3%
DOA	8	0%	0	0%	1	0%	0	0%	2	0%	2	0%	1	0%	2	0%
DOMESTIC DISPUTE	4	0%	0	0%	1	0%	2	0%	1	0%	0	0%	0	0%	0	0%
DOMESTIC VIOLENCE	22	0%	5	1%	5	1%	0	0%	1	0%	4	1%	5	1%	2	0%
DRUG ABUSE	1	0%	1	0%	0	0%	0	0%	0	0%	0	0%	0	0%	0	0%
DRUG ARREST	7	0%	1	0%	1	0%	0	0%	1	0%	1	0%	2	0%	1	0%
DRUG INVESTIGATION	10	0%	0	0%	3	0%	6	1%	0	0%	1	0%	0	0%	0	0%
DRUG TRAFFICKING	1	0%	0	0%	0	0%	0	0%	1	0%	0	0%	0	0%	0	0%
DUI	11	0%	1	0%	1	0%	1	0%	0	0%	0	0%	4	1%	4	1%
EXECUTION OF SEARCH W	4	0%	0	0%	0	0%	0	0%	0	0%	1	0%	3	0%	0	0%
FALSIFICATION	1	0%	1	0%	0	0%	0	0%	0	0%	0	0%	0	0%	0	0%
FAMILY TROUBLE	30	1%	4	1%	3	0%	7	1%	4	1%	5	1%	3	0%	4	1%
FIGHT	7	0%	0	0%	2	0%	1	0%	2	0%	1	0%	1	0%	0	0%
FIRE CALL-STRUCTURE FIR	2	0%	0	0%	0	0%	1	0%	1	0%	0	0%	0	0%	0	0%

	Total		Sun		Mon		Tue		Wed		Thu		Fri		Sat	
FIREWORKS COMPLAINT	5	0%	1	0%	0	0%	0	0%	2	0%	0	0%	1	0%	1	0%
FOLLOW UP	30	1%	5	1%	2	0%	3	0%	3	0%	6	1%	7	1%	4	1%
FRAUD	29	1%	0	0%	8	1%	3	0%	1	0%	8	1%	8	1%	1	0%
GENERAL ASSISTANCE	23	0%	7	1%	1	0%	1	0%	4	1%	2	0%	4	1%	4	1%
GREEN CONDITION	20	0%	2	0%	5	1%	2	0%	1	0%	6	1%	1	0%	3	0%
HARASSING PHONE CALLS	17	0%	3	0%	5	1%	3	0%	2	0%	2	0%	1	0%	1	0%
HARASSMENT	11	0%	4	1%	3	0%	2	0%	1	0%	1	0%	0	0%	0	0%
HIT CONFIRMATION	38	1%	6	1%	4	1%	10	1%	7	1%	5	1%	3	0%	3	0%
IDENTITY THEFT	10	0%	0	0%	1	0%	1	0%	2	0%	2	0%	2	0%	2	0%
ILLEGAL DUMPING	1	0%	1	0%	0	0%	0	0%	0	0%	0	0%	0	0%	0	0%
INDECENT EXPOSURE	1	0%	0	0%	0	0%	1	0%	0	0%	0	0%	0	0%	0	0%
INDUCING PANIC	1	0%	0	0%	0	0%	0	0%	0	0%	1	0%	0	0%	0	0%
INJURY TO PERSON	4	0%	0	0%	4	1%	0	0%	0	0%	0	0%	0	0%	0	0%
INSPECTIONS	1	0%	0	0%	0	0%	0	0%	0	0%	0	0%	1	0%	0	0%
INTOXICATION	3	0%	2	0%	1	0%	0	0%	0	0%	0	0%	0	0%	0	0%
JUVENILE ANNOYING	37	1%	6	1%	4	1%	4	1%	7	1%	5	1%	6	1%	5	1%
JUVENILE UNRULY	8	0%	1	0%	2	0%	4	1%	0	0%	0	0%	1	0%	0	0%
LEADS - ENTRY	717	15%	81	12%	126	17%	160	21%	87	14%	80	12%	84	12%	99	16%
LEADS - REMOVAL	80	2%	3	0%	17	2%	19	3%	14	2%	12	2%	14	2%	1	0%
LOCKOUT RESIDENCE	1	0%	0	0%	0	0%	1	0%	0	0%	0	0%	0	0%	0	0%
LOCKOUT VEHICLE	143	3%	27	4%	17	2%	19	3%	18	3%	23	3%	21	3%	18	3%
LOST PROPERTY	11	0%	0	0%	3	0%	4	1%	2	0%	2	0%	0	0%	0	0%
LOUD MUSIC	41	1%	10	1%	3	0%	2	0%	3	0%	8	1%	6	1%	9	1%
LUNCH/OFFICER	69	1%	10	1%	8	1%	10	1%	7	1%	16	2%	12	2%	6	1%

	Total		Sun		Mon		Tue		Wed		Thu		Fri		Sat	
MENACING	3	0%	1	0%	0	0%	0	0%	2	0%	0	0%	0	0%	0	0%
MENTAL PERSON	1	0%	1	0%	0	0%	0	0%	0	0%	0	0%	0	0%	0	0%
MISC	5	0%	0	0%	0	0%	1	0%	1	0%	1	0%	1	0%	1	0%
MISSING JUVENILE	13	0%	2	0%	5	1%	1	0%	0	0%	0	0%	2	0%	3	0%
MISSING PERSON	3	0%	0	0%	0	0%	0	0%	1	0%	0	0%	2	0%	0	0%
MUTUAL AID REQUESTED	1	0%	1	0%	0	0%	0	0%	0	0%	0	0%	0	0%	0	0%
MVA	83	2%	8	1%	12	2%	15	2%	15	2%	13	2%	11	2%	9	1%
MVA HIT SKIP	21	0%	2	0%	5	1%	3	0%	2	0%	3	0%	3	0%	3	0%
MVA PRIVATE PROPERTY	20	0%	2	0%	4	1%	2	0%	4	1%	5	1%	2	0%	1	0%
NEIGHBOR TROUBLE	12	0%	2	0%	2	0%	3	0%	2	0%	0	0%	3	0%	0	0%
NOISE DISTURBANCE	42	1%	10	1%	5	1%	6	1%	1	0%	3	0%	4	1%	13	2%
NOTIFICATION	7	0%	1	0%	0	0%	1	0%	2	0%	0	0%	1	0%	2	0%
OPEN BUILDING	2	0%	1	0%	0	0%	0	0%	0	0%	0	0%	1	0%	0	0%
OPEN DOOR	5	0%	1	0%	0	0%	2	0%	0	0%	0	0%	0	0%	2	0%
OVERDOSE	9	0%	0	0%	2	0%	2	0%	0	0%	3	0%	0	0%	2	0%
PANHANDLER	13	0%	3	0%	1	0%	0	0%	3	0%	4	1%	1	0%	1	0%
PARKING VIOLATION	96	2%	13	2%	21	3%	18	2%	11	2%	9	1%	12	2%	12	2%
PEDESTRIAN ON FREEWAY	1	0%	1	0%	0	0%	0	0%	0	0%	0	0%	0	0%	0	0%
PHONE CALLS THREATENIN	3	0%	1	0%	1	0%	0	0%	0	0%	1	0%	0	0%	0	0%
PROPERTY FOUND	20	0%	4	1%	6	1%	1	0%	3	0%	2	0%	1	0%	3	0%
PSYCHIATRIC SITUATION	8	0%	2	0%	0	0%	2	0%	1	0%	2	0%	1	0%	0	0%
PURSUIT	4	0%	0	0%	2	0%	0	0%	0	0%	0	0%	0	0%	2	0%
PUSH - DISABLED AUTO	1	0%	0	0%	0	0%	0	0%	1	0%	0	0%	0	0%	0	0%
RACING AUTO	5	0%	3	0%	0	0%	1	0%	0	0%	0	0%	0	0%	1	0%

	Total		Sun		Mon		Tue		Wed		Thu		Fri		Sat	
RANGE	1	0%	0	0%	0	0%	0	0%	0	0%	1	0%	0	0%	0	0%
RAPE	2	0%	0	0%	0	0%	0	0%	0	0%	0	0%	1	0%	1	0%
RECEIVING STOLEN PROPE	1	0%	1	0%	0	0%	0	0%	0	0%	0	0%	0	0%	0	0%
RESISTING AN OFFICER	1	0%	0	0%	0	0%	0	0%	0	0%	1	0%	0	0%	0	0%
ROBBERY	5	0%	1	0%	0	0%	2	0%	0	0%	1	0%	0	0%	1	0%
ROLL CALL	1	0%	0	0%	0	0%	0	0%	0	0%	0	0%	0	0%	1	0%
RUNAWAY JUVENILE	2	0%	0	0%	1	0%	0	0%	0	0%	0	0%	1	0%	0	0%
SEXUAL ASSAULT	4	0%	1	0%	0	0%	0	0%	1	0%	0	0%	2	0%	0	0%
SEXUAL IMPOSITION	3	0%	0	0%	1	0%	1	0%	0	0%	0	0%	1	0%	0	0%
SHIFT CALL IN	2	0%	0	0%	0	0%	2	0%	0	0%	0	0%	0	0%	0	0%
SHOPLIFTER	7	0%	0	0%	1	0%	0	0%	3	0%	0	0%	1	0%	2	0%
SHOTS FIRED	7	0%	1	0%	2	0%	0	0%	0	0%	0	0%	1	0%	3	0%
SOLICITORS	5	0%	0	0%	1	0%	0	0%	2	0%	0	0%	1	0%	1	0%
SPECIAL ATTENTION CHEC	9	0%	2	0%	0	0%	0	0%	2	0%	0	0%	0	0%	5	1%
SQUAD CALL-1-GENERAL-B	1	0%	0	0%	0	0%	0	0%	1	0%	0	0%	0	0%	0	0%
STATION	12	0%	0	0%	0	0%	5	1%	0	0%	0	0%	5	1%	2	0%
STOLEN AUTO	10	0%	4	1%	1	0%	1	0%	2	0%	1	0%	0	0%	1	0%
STOLEN AUTO RECOVERY	4	0%	0	0%	0	0%	1	0%	1	0%	0	0%	1	0%	1	0%
STOLEN PLATES	3	0%	0	0%	1	0%	0	0%	0	0%	0	0%	2	0%	0	0%
STOLEN PROPERTY	2	0%	0	0%	1	0%	0	0%	0	0%	1	0%	0	0%	0	0%
SUBJECT CHECK	26	1%	2	0%	4	1%	3	0%	3	0%	3	0%	8	1%	3	0%
SUBPOENA	34	1%	0	0%	5	1%	2	0%	0	0%	5	1%	22	3%	0	0%
SUICIDAL PERSON	15	0%	0	0%	3	0%	2	0%	3	0%	2	0%	2	0%	3	0%
SUSPICIOUS ACTIVITY	98	2%	14	2%	12	2%	18	2%	19	3%	12	2%	11	2%	12	2%

	Total		Sun		Mon		Tue		Wed		Thu		Fri		Sat	
SUSPICIOUS PACKAGE	1	0%	0	0%	0	0%	0	0%	0	0%	1	0%	0	0%	0	0%
SUSPICIOUS PERSON	18	0%	2	0%	2	0%	5	1%	3	0%	2	0%	2	0%	2	0%
SUSPICIOUS VEHICLE	42	1%	5	1%	4	1%	10	1%	5	1%	8	1%	8	1%	2	0%
TELECOMMUNICATIONS HA	7	0%	0	0%	0	0%	1	0%	2	0%	2	0%	1	0%	1	0%
THEFT	46	1%	5	1%	12	2%	9	1%	10	2%	5	1%	3	0%	2	0%
THEFT FROM AUTO	4	0%	1	0%	0	0%	1	0%	0	0%	0	0%	1	0%	1	0%
THREATS	24	1%	2	0%	8	1%	1	0%	2	0%	7	1%	1	0%	3	0%
TOW	2	0%	0	0%	2	0%	0	0%	0	0%	0	0%	0	0%	0	0%
TRAFFIC ALTERCATION	6	0%	1	0%	0	0%	2	0%	1	0%	0	0%	2	0%	0	0%
TRAFFIC ARREST	7	0%	1	0%	1	0%	0	0%	1	0%	0	0%	2	0%	2	0%
TRAFFIC OFFENSE	1	0%	0	0%	0	0%	0	0%	1	0%	0	0%	0	0%	0	0%
TRAFFIC STOP	386	8%	79	12%	59	8%	35	5%	39	6%	35	5%	63	9%	77	13%
TRAINING	1	0%	0	0%	1	0%	0	0%	0	0%	0	0%	0	0%	0	0%
TRANSPORT	7	0%	0	0%	0	0%	2	0%	2	0%	0	0%	2	0%	1	0%
TRASH COMPLAINT	1	0%	0	0%	0	0%	0	0%	0	0%	0	0%	0	0%	1	0%
TRESPASSING	30	1%	2	0%	4	1%	3	0%	8	1%	5	1%	6	1%	2	0%
UNATTENDED CHILD	2	0%	0	0%	0	0%	0	0%	2	0%	0	0%	0	0%	0	0%
UNAUTHORIZED USE	6	0%	2	0%	1	0%	0	0%	1	0%	1	0%	1	0%	0	0%
UNRULY JUVENILE	22	0%	2	0%	8	1%	2	0%	3	0%	3	0%	3	0%	1	0%
UNWANTED GUEST	47	1%	9	1%	6	1%	4	1%	10	2%	5	1%	4	1%	9	1%
VEHICLE TRESPASS	3	0%	0	0%	0	0%	0	0%	0	0%	0	0%	0	0%	3	0%
VIOLATION OF TEMP PROT	3	0%	2	0%	0	0%	0	0%	0	0%	0	0%	1	0%	0	0%
WARRANT	10	0%	0	0%	0	0%	6	1%	0	0%	0	0%	1	0%	3	0%
WARRANT PICK UP	26	1%	6	1%	2	0%	3	0%	6	1%	3	0%	3	0%	3	0%

	Total		Sun		Mon		Tue		Wed		Thu		Fri		Sat	
WASH	2	0%	0	0%	0	0%	0	0%	0	0%	1	0%	1	0%	0	0%
WEAPON POSSESSION	1	0%	1	0%	0	0%	0	0%	0	0%	0	0%	0	0%	0	0%
WELFARE CHECK	126	3%	22	3%	18	2%	20	3%	13	2%	19	3%	19	3%	15	2%

Euclid Juvenile Diversion Program

The Euclid Juvenile Diversion program is available for first time Euclid youth offenders that have committed a misdemeanor level offense in the city. If offered this option, the youth must admit to the offense and appear before our Euclid Juvenile Magistrate. If the orders of the court are satisfied, the charges are expunged from the youth's record. In some cases, we're hearing second offenses if they are still at the misdemeanor level and they are a different offense than the original.

Ongoing statistics can be requested from Kate McLaughlin, Euclid Community Policing Unit, 289-8449 or kmclaughlin@cityofeuclid.com.

March, 2015	*This chart is a snapshot of activity relating to cases received.*
7	Number of first-time offenders referred to the Euclid Juvenile Diversion Program
6	Number of youth admitted into the program
2	Number of youth sent to Cuyahoga County Juvenile Court
1	Number of non-responses to our offer as of this reporting date
2	Number of no shows at court
4	Number of youth scheduled for court next month

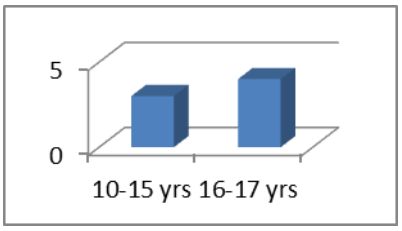

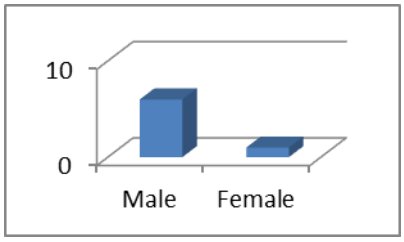

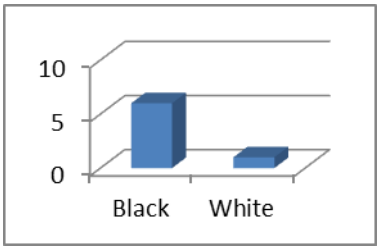

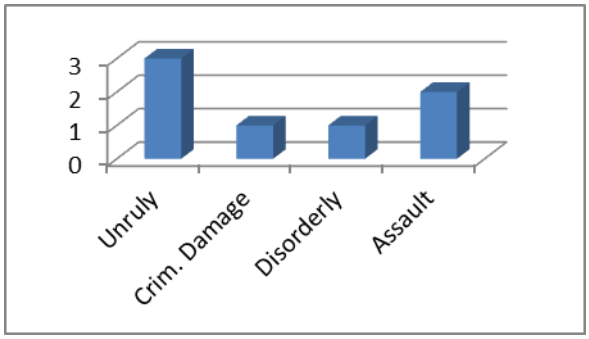

EUCLID POLICE DEPARTMENT
PERSONNEL
March 2015

POLICE OFFICERS	
NUMBER OF PERSONNEL	
Chief	1
Captain - Executive	0
Captains	4
Lieutenants	5
Sergeants	9
Uniform Police Officers	57
Police Officers Assigned to Plain Clothes	15
TOTAL REGULAR OFFICERS	91
Warrant Officers (part-time)	2

CIVILIAN PERSONNEL		
Secretaries:	Chief of Police (part-time)	1
	Executve Officer	0
	Narcotics and Vice (part-time)	1
	Detective Bureau (full-time)	1
	Detective Bureau (part-time)	1
	Administrative Secretary (part-time)	0
Record Room / Communications :	Supervisor	1
	Record Room Clerk (full-time)	3
	Record Room Clerk (part-time)	2
	Dispatcher (full-time)	7
	Dispatcher (part-time)	6
Administrative Assistant		1
Administrative Assistant (part-time)		1
Computer Coodinator		0
Community Policing Specialist (part-time)		1
Community Policing Outreach Specialist (part-time)		1
Community Policing Education Specialist (part-time)		1
Evidence/Property Technician (part-time)		2
Animal Control:	Animal Control Officers	1
	Animal Control Offficer (part-time)	0
	Kennelman (part-time)	0
	Secretary (full-time)	0
School Guards (part-time)		8
Custodian (part-time)		1
TOTAL CIVILIAN PERSONNEL		40